

Child Care in

San Juan County



January 2017

Child Care Aware of Washington

Child Care Aware of Washington provides thorough and independent information and support:

- For families seeking quality child care
- For child care programs seeking to improve quality and
 - For effective policymaking

Since 1989, our regional member programs and statewide Family Center have enhanced the quality of child care and helped families by:

- Delivering training, technical assistance, & consultation to child care providers
- Supplying families with consumer education & referrals for child care

(formerly the Washington State Child Care Resource & Referral Network)

San Juan County

is served locally by

Child Care Aware of Northwest Washington

a program of
The Opportunity Council

1111 Cornwall Ave, Ste 200 Bellingham, WA 98225

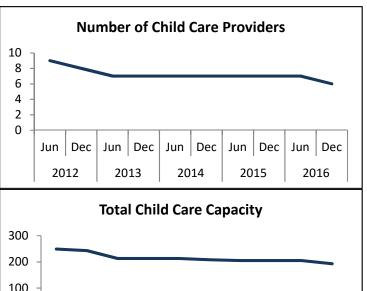
http://www.oppco.org/ccrr/

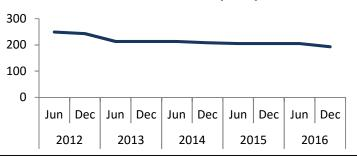
888.444.1862 x227

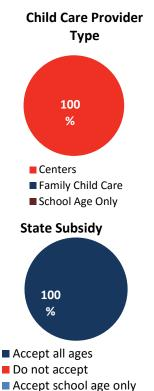
Trends in Child Care

In most parts of Washington, the number of child care providers and capacity for children declined several years ago, but since 2013 the number of providers has become more stable.

In San Juan County, the number of child care providers has dropped from 9 with capacity for 249 children in 2012, to 6 providers with capacity for 193 children in December of 2016.*







Early Achievers

Early Achievers is Washington's **Quality Rating and Improvement System** (QRIS), which gives training, technical assistance, coaching, awards, scholarships, and other benefits to child care providers **to improve the quality of their care**.

Statewide, 3,998 child care providers participate in Early Achievers.

Approximately 117% of licensed child care providers in San Juan County are enrolled in Early Achievers. Early Achievers provides families with valuable child care program quality information so they can make informed child care choices.

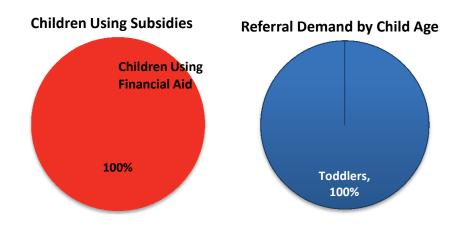
Early Achievers (QRIS)		
Participation		
Total	7	
Child Care Centers	7	
Family Child Care	0	
Head Start & State Preschool Sites	0	
Enrollment as of 2/28	3/17	

Demographics	
Population ¹	
Total Population in 2016	16,320
Change since 2012	395
Children under 5 yrs	459
Children under 15 yrs	1,750
K-12 Enrollment ²	1,875
Economics	
% of children under 18 living in poverty ³	18.5%
iiviiig iii poveity	
% of children under 6 w/	61.2 to 75.4%
all parents working ⁴	
Median Household Income ¹	\$58,782
Unemployment Rate⁵	4.7%

Helping Families Find Child Care in 2016

In 2016, Child Care Aware of Washington programs helped 15,753 families find child care providers matching their unique needs.

In San Juan County alone, we helped 2 families with 2 children in need of child care to search for matching providers 2 times.



Compensation in 2014

Comparison of Average Annual Salary/Income ⁶				
Child Care Center Teacher	\$26,316			
Child Care Center Director	\$35,964			
Family Child Care Provider (Gross Earnings)	\$41,154			
K-12 Teacher (Statewide) ⁷	\$57,822			

Contact Child Care Aware of Washington

1551 Broadway, Ste 300 Tacoma, WA 98402 866.416.4321

Monthly Cost of Child Care in 2016

Centers	Median Cost	75th Percentile Cost	State Subsidy Rate	Median Cost as a % of Median Income
Infant	\$1,387	\$1,387	\$930	28%
Toddler	\$1,213	\$1,798	\$775	25%
Preschool	\$875	\$1,001	\$670	18%
School Age	\$173	\$173	\$650	4%

Family Child Care	Median Cost	75th Percentile Cost	State Subsidy Rate	Median Cost as a % of Median Income
Infant	N/A	N/A	\$910	N/A
Toddler	N/A	N/A	\$770	N/A
Preschool	N/A	N/A	\$770	N/A
School Age	N/A	N/A	\$624	N/A

Data Sources:

Most data is from Child Care Aware of Washington. More data and full citations are available at http://wa.childcareaware.org.

Note: Child care provider income is regional data, not county-specific. San Juan County is in DEL Region 3 which includes: Island, San Juan, Skagit, Snohomish, Whatcom.

^{*}Includes licensed child care (centers and family child care) and exempt school-age programs only

¹ Washington State Office of Financial Management, 2016

²Office of the Superintendent Public Instruction, October Enrollment Report, 2016-2017

³U.S. Census Bureau Small Area Income and Poverty Estimates, 2015

⁴U.S. Census Bureau American Community Survey, 2015

⁵Washington State Employment Security Department; U.S. BLS, Local Area Unemployment Statistics, 2016 (not seasonally-adjusted)

⁶Department of Early Learning & Washington State University, Washington State 2015 Child Care Survey

Office of the Superintendent Public Instruction, Historical Comparison of Statewide School District Personnel, 2015-2016